
Product Specification

Description	LED Flood Light
Model NO	AT244F-M250RGB



IP65 C €














LED RGB floodlight is widely used in various parks, amusement parks, squares, bridges, rivers and so on



SHENZHEN AGLARE LIGHTING CO., LTD Web: www. aglare.cn/www. amusementlamp.com

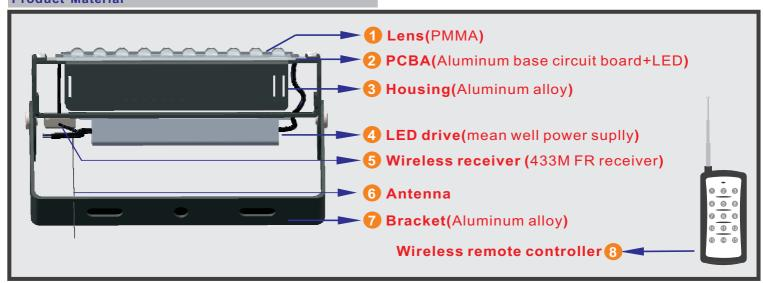
Product Structure



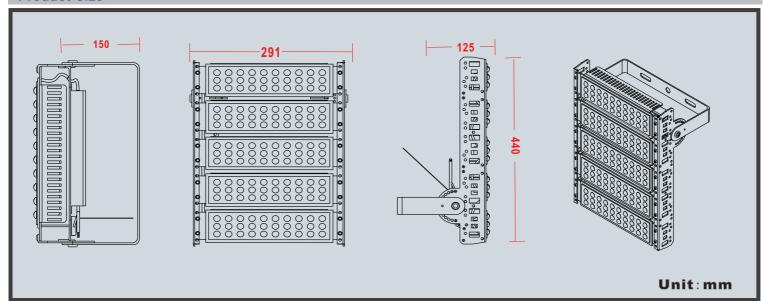




Product Material



Product size



Product Parameters

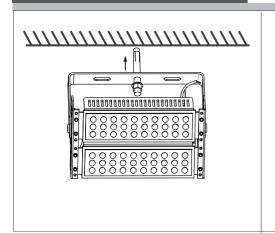
Part No.	Voltage	Lumen Flux	Watts	Total Watts	LEDs	IP	Beam angle	Weight
AT244F-M250RGB AC100-277V		2400lm	82.5W	max250W	150pcs 3W RGB	lp65	60°/90°	
		3350lm	82.5W					
		1100lm	82.5W					
	AC100-277V	5750lm	165W					
		4450lm	165W					
		3500lm	165W					
		6850lm	250W					

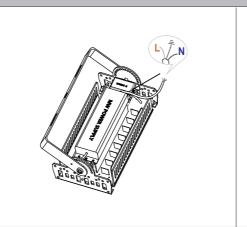


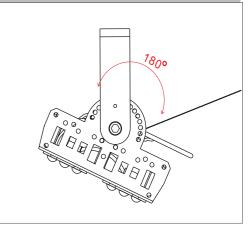
SHENZHEN AGLARE LIGHTING CO., LTD

Web: www. aglare.cn/www. amusementlamp.com

Product Installation



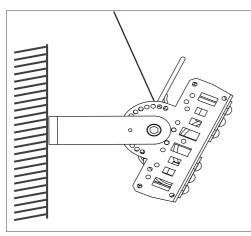


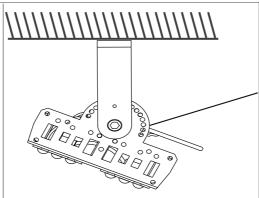


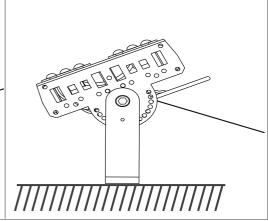
1 Fix the screw

Connect the wire

3 Rotate the angle





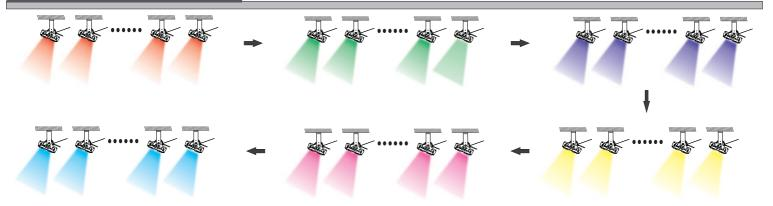


Wall type

2 Pedestal type

3 Suction ceiling type

Instructions

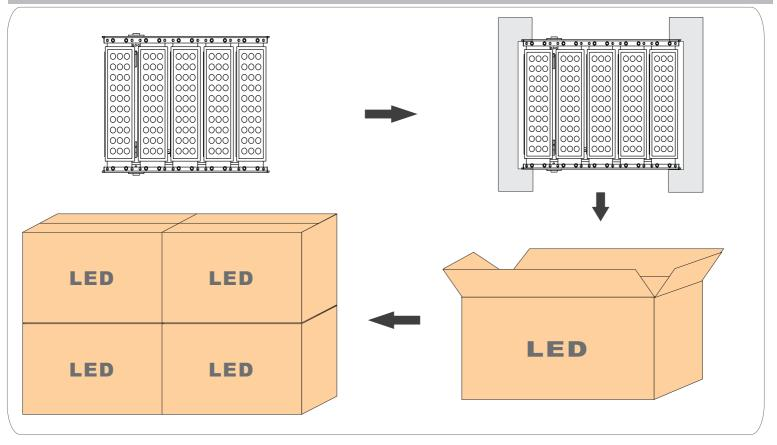




The RGB flood light is a full color LED lamp that can select the luminous color and change mode through the wireless remote control, and all the lights can keep the same change in the signal receiving range

Remote control distance is more than 200m

Web: www. aglare.cn/www. amusementlamp.com



WEIGHT/PCS	N. W	G. W	PCS/CARTON	CARTON SIZE
5.8KG	5.8KG	6.8KG	1	525*335*160mm

Instructions:

K=K Material Carton Foam Material box

Please read the specification before used:

Any wire damage should be replaced by qualified professional person to avoid dangerous occurs.

Please cut down the input power supply once the lamp works abnormal

Please take measures of lightning protection, and ensure the Input voltage which is stable

Pls put the lamp under the dry, ventilated and clean circumstance, and clean and maintain regularl

Don't disassemble by yourself, avoid the electric shock as there is high voltage inside the lamp